

ftwilliam.com Administration Software User Group Meeting

Meeting #4 January 8, 2013

Agenda

- Uploading transaction files from asset custodians – tips & tricks
- Best practices when using overrides in the admin software
- New features just released eligibility for safe harbor contributions and the new Summary of Test Results report
- Open forum



Uploading Transaction Files – Tips & Tricks

- Map at least one source before uploading the file
- Include the Plan ID or contract number in the file name
 - As entered under Plan Specs/General Features
- Make sure the suffix is correct based on the file type specified
- After you download the file from the vendor:
 - If it's a .csv file open then 'save as' to your hard drive
 - Otherwise save without opening



Uploading Transaction Files – Tips & Tricks

- When you have successfully uploaded the file, the transaction batches will be in 'pending'
 - You can edit, delete or post
- Never post the vendor ending balances batch
 - Let the software calculate ending balances
 - Add a system created ending balances batch before closing the year



File Types

Vendor	File
American Funds	.CSV
Ascensus	.txt
AUL One America	.csv
Eplan	.csv
Expert Plan	.csv
Generic	.csv
Great West	.pas
Great West v2	.pas2
Guardian	.txt
Hartford	.csv
Hartford - MFS	.CSV

Vendor	File
ING	.fi1
ING - Omni	.fi1
Interactive Ret System	.CSV
John Hancock	.txt
Lincoln	.CSV
Lincoln v2	.CSV
Nationwide	.txt
Principal	.CSV
Securian	.txt
TransAmerica	.CSV

Additional Notes

- Great West & Lincoln both recently changed software – new file format
 - GW appears to offer both versions
 - Original Lincoln files could be downloaded for multiple plans
- Hartford no longer used all files are now Hartford-MFS
- The vendor is the best source of information on the files



Using Overrides

- Scrub overrides global
 - Defaults first year the following will flip to Yes:
 - Override calculation of prior year eligibility service
 - Override calculation of prior year participation service:
 - Optional can override system calculation of:
 - Eligibility met & entry dates
 - HCEs & Key Employees
 - These overrides are generally used when converting data from another record keeper
 - Need to indicate results on census or supplemental grid



Scrub/Eligibility Parameters Screen

Eligibility Overrides		
Override calculation of prior year eligibility service:	Yes ▼	<u>??</u>
Override calculation of prior year participation service:	Yes ▼	<u>??</u>
Override initial eligibility status/entry date:	No ▼	<u>??</u>
Override continuing eligibility:	No ▼	<u>??</u>

Return Run Edit Checks Clear Edit Checks

HCE KEY Overrides		
Override automatic determination of HCEs and Keys:	No ▼	<u>??</u>
Use top-paid group election:	No ▼	??
Use calendar year data election:	Yes ▼	??
In determining top-paid group for HCEs and officers for T	Top Heavy, exclude permitted classes: No ▼	??

Return Run Edit Checks Clear Edit Checks



Other Scrub Parameter Options

- Top-paid group option
 - If not an ftw document, defaults to 'Yes'
 - If using need to indicate who was in the TPG for the first year
 - Also answer exclude permitted classes question
- Calendar year data question used for fiscal year plans
 - Need additional data

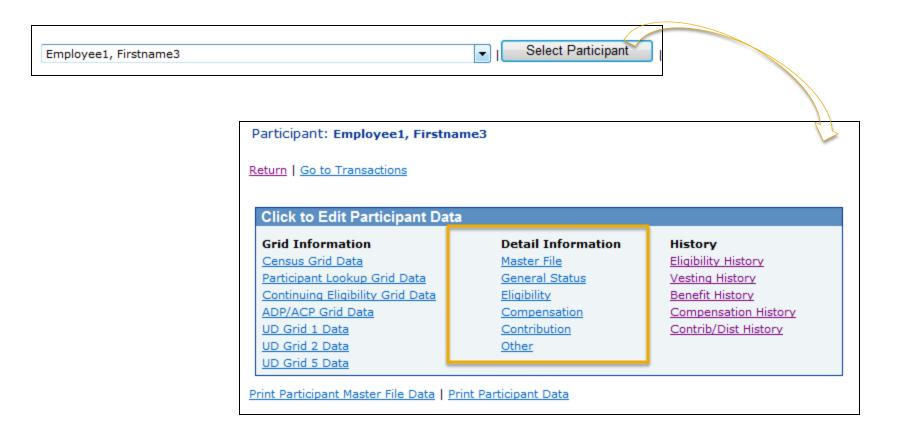


Individual Overrides

- Can override eligibility calculation for individual participants
 - Use only when there's no other option, e.g. complex employment history, mid-year change in eligibility rules
- Select the participant from the drop-down box on the Edit Census screen
 - Select Yes to override & enter value
- Overrides used rarely after first/conversion year



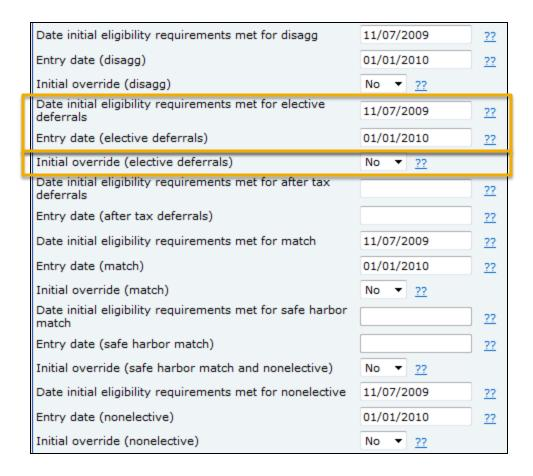
Select Participant Screen





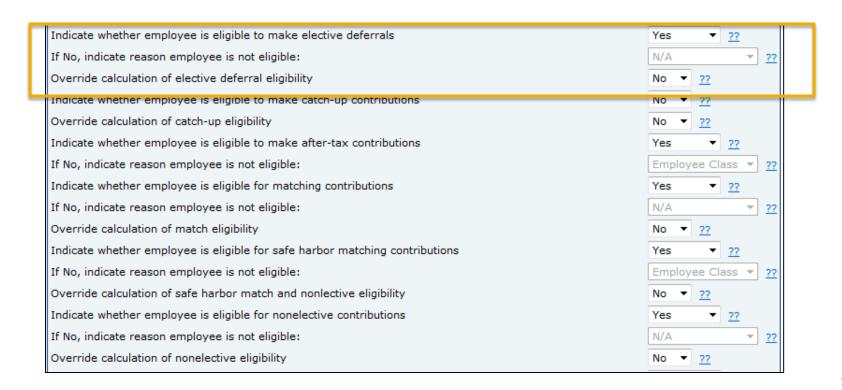
Enter Overrides on Appropriate Screen

- Master file screen
 - Used to override initial eligibility



Enter Overrides on Appropriate Screen

- Eligibility screen
 - Used to override continuing eligibility system calculations
 - Rarely required

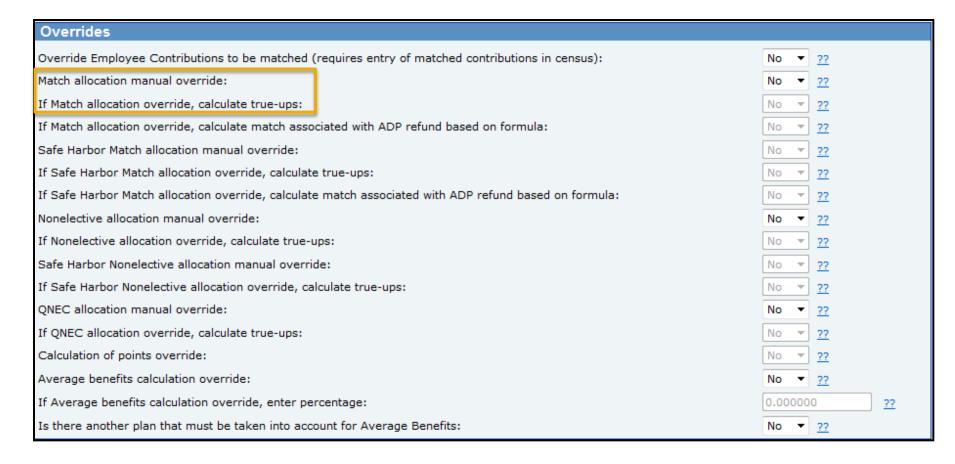


Allocation Overrides

- Used when uploading employer contributions rather than having system calculate
 - True-up reports are available when override is selected
- Provides option to use numbers from asset custodian or client census rather than those calculated by formula
- Impacts numbers used for testing
- Must be set before the data scrub is run



Set Allocation Parameters Screen

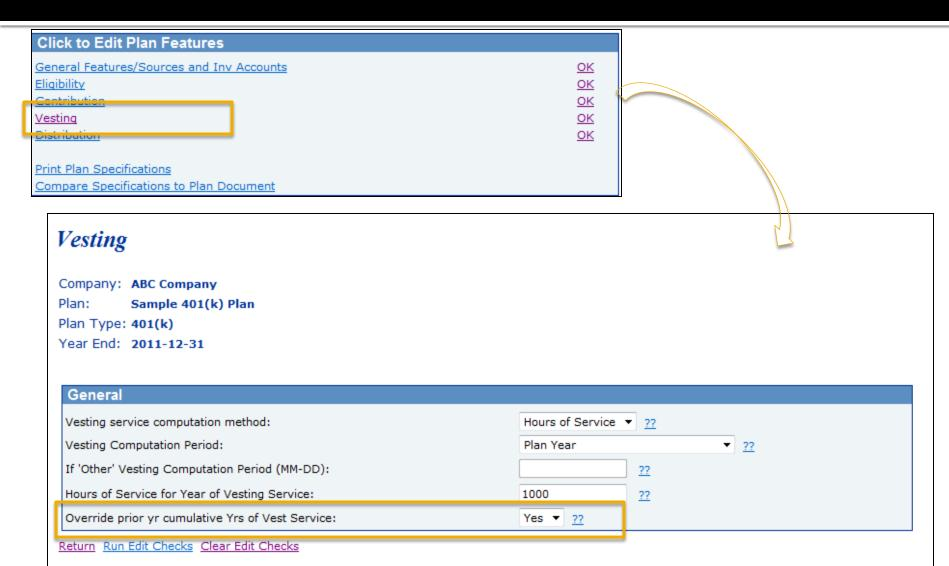


Vesting Overrides

- Global vesting override is under Plan Specifications/Vesting
 - Flips to Yes the first year in the system
- We are currently working to improve the vesting logic
 - Likely released in the next month or so
 - Individual vesting & YOS overrides will be available



Vesting Override



New Features!!!

- Separate Safe Harbor eligibility calculation
 - Calculates the safe harbor eligibility separately from any other source eligibility requirements. Our new PPA document will also permit and options will map directly to the admin software.
- Summary of Test Results
 - Gives an overview of the results of compliance tests run with PASS or FAIL results
 - Advises the user that a test had not been run by showing Not Run result
 - Easy comparison of total QNEC vs. ADP/ACP refund
 - May be included as part of the client package



Open Forum

- Next meeting Tuesday, February 5, 2013
- Ideas for future agenda items:
- Questions, ideas, suggestions.....
- Thank you for attending!

